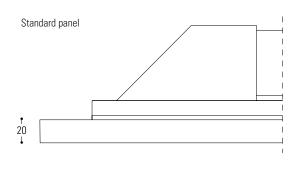
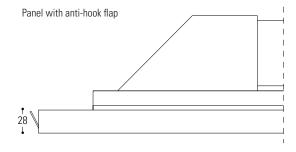


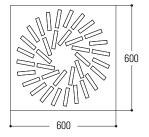


# PLENUM

for Vert Visio system | on T 15 and 24 frame







### **DESCRIPTION** -

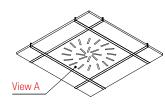
Plenum box with swirl diffuser with adjustable movable deflectors arranged on a helicoidal blade with a high induction ratio (mixing capacity) between mixing capacity) between supply air and room air. It consists of a panel with holes, inside of which adjustable plastic deflectors are housed. The plenum offers aesthetic and performance characteristics identical to the characteristics of our panels, guaranteeing an optimal result.

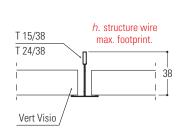
### **TECHNICAL CHARACTERISTICS** ·

European Standard:	CE - EN 13964
Durability:	Class B
Fire resistance:	A1
Sound absorption:	EN ISO 354
Panel material:	Aluminium (Alloy 3000H46) Galvanised steel (DX51DZ)
Plenum material:	Aluminium (Alloy 3000H46) Galvanised steel (DX51DZ) Stainless steel 304
Fin material:	Thermoplastic - black
Plenum colour:	Prepainted DONN-WHITE, Silver, Mirrored aluminium Post-painted RAL - NCS - Sublimated
Panel thickness:	0,4 - 0,5 - 0,6 mm
Body thickness:	0,8 mm
Standard module:	600x600 mm $$ - bevelled or 90°
Product weight:	4 kg

### **ADVANTAGES AND APPLICATIONS**

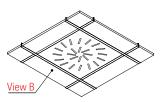
### Vert Visio system

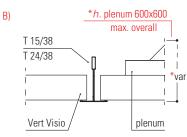




A)







### DESCRIPTION

The **Plenum** has features that guarantee high quality performance such as:

-Circular connection with a suitable high-temperature resistant seal

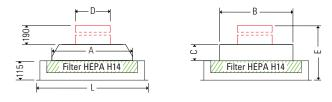
- Slotted bars for ceiling installation

-Slot for full integration of the diffuser panel. In addition, thanks to the strong inductive effect, the helicoidal throw diffusers generate a fast mixing of supply air and room air, thus enabling a powerful, draft-free exchange of air, particularly during the cooling phase, with a large difference between the temperature of the supply air and the ambient air. The entire system together with the plenum can be inspected at any point by means of a suction cup, which is supplied.

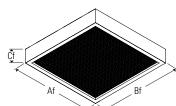
\* See "specifications" table below

### **DIMENSIONS AND SPECIFICATIONS**

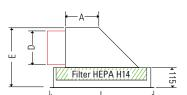
### SUPERIOR ATTACK



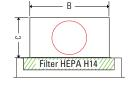




	PLENUM SPECIFICATIONS												HEPA	/ H14 FIL	TER SPECII	ICATION	S
Model	Model	Nominal size	Dimensions (mm)						Filt	er dimensio	ons (mm)	Nomina	al flow Q	filtering surface	initial pressure drop		
		0120	A	В	C	D**	Ε	F**	G**	L	Af	Bf	Cf	m³/h	m³/s X 10⁻³*	m²	Pa
VV.PSAL305			176	254	243						305	305	68	150	42	2,5	120
VV.F JALJUJ			170	204	240	198	358				303	303	78	200	42	3,8	110
VV.PSAL457		600x600	200	430	243	130	550			595	457	457	68	340	95	5,5	120
VV.I 3AL43/	lateral		200	100	210					333	437	407	78	450	95	8,5	110
VV.PSAL513	attachment		210	489	310	250	50 425				513	513	68	450	125	7	120
VV.I OALJIJ			210	100	010	200	.20				515	515	78	550	125	10,35	110
VV.PSAL610		900x900	262	736	360	315	475			895	762	610	68	750	209	12	120
VV.PSAL762		000000	202	/00	000	010	313 473			000	762	762	68	940	261	15	120
VV.PSAS305			176	254							305	305	68	150	42	2,8	110
				204	-	198				595		000	78	200	42	3,8	110
VV.PSAS457		600x600	200	430		100					457	457	68	340	95	5,5	120
	upper attachment	000,000			100		405						78	450	95	8,5	110
VV.PSAS513	allaciinent		210	489		250					513	513	68	500	125	9,2	110
											78 550 125		125	10,35	110		
VV.PSAL610		900x900	262	736		315				895	762	610	68	750	209	12	120
VV.PSAL762						0.0					762	762	68	940	261	15	120
VV.PSAS305			230	281	186	-	283	210	126		305	305	68	150	42	2,8	110
	attachment		230	281	186	-	283	55     320     95     59       55     320     95     595					78	200	42	3,8	110
VV.PSAS457	rear	600x600	300	430	135	-	255			595	457	457	68	340	95	5,5	120
	rectangular		300	430	135	-	255						78	450	95	8,5	110
VV.PSAS513			330	490	135	-	255	450	80		513	513	68	500	125	9,2	110
			330	490	135	- 1	255	450	80		1		78	550	125	10.35	110



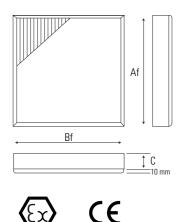
**REAR CIRCULAR ATTACHMENT** 



### **RECTANGULAR REAR ATTACHMENT - (OPTIONAL)**

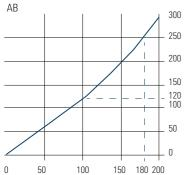
	<b>←</b> A•	► ► B+	1
Î		↑	1
Ţ			ļ
	Filter HEPA H14	Filter HEPA H14	2
		• • ·	

### **PLENUM CHARACTERISTICS**



### FILTER CHARACTERISTIC CURVE

Filter characteristic curve

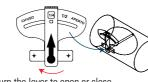


If filters are used in turbulent flows at maximum frontal speed, the efficiency is penalised by one class.

#### PLENUM WITH CIRCULAR REAR CONNECTION



- 2. regulation damper 3. regulated supply
- 4. damper stop
- 5. delivery



#### DESCRIPTION

The filter is made with an anodised extruded aluminium frame with a depth of 69 mm, fitted with a micro-expanded aluminium protection with white epoxy paint. The filter media is made of glass microfibre, water-repellent and fireproof; the small pleats have continuous thermoplastic spacers while the seal is made of polyurethane elastomer. The seal of the filter to the plenum can be: - Mechanical with a two-component pressure seal on the plenum (1). - Liquid gasket (gel) inserted in a specific cavity in the frame into which a blade with a rounded profile is introduced (2). The low pressure loss of the filters allows the energy consumption of the fan to be limited. The filter is tested and labelled for

performance; it is also anchored to the plenum so that there is a perfect seal



between filter and plenum.

MPPS efficiency	99,995%
Classification EN 1822:2009	H14
Recommended final pressure drop	600 Pa
Maximum pressure drop	600 Pa
Operating temperature	70/90°C
Maximum pressure drop	90%

#### **OPTIONAL : MECHANICAL CONTROL VALVE CONTROL AND FILTER VALVE**

Plenums in the version with mechanical shutoff allow precise flow setting. The shut-off can be motorised on request.

ff

₽

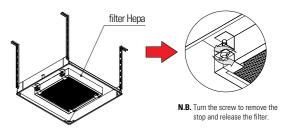
1

2

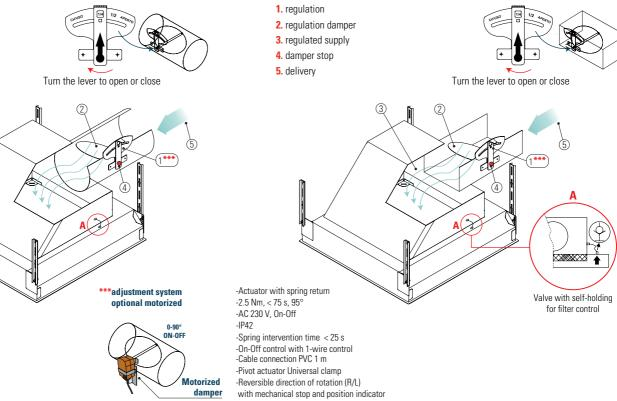
mechanical gasket

mechanical gasket

#### **FILTER COUPLING SYSTEM**



#### PLENUM WITH RECTANGULAR REAR CONNECTION

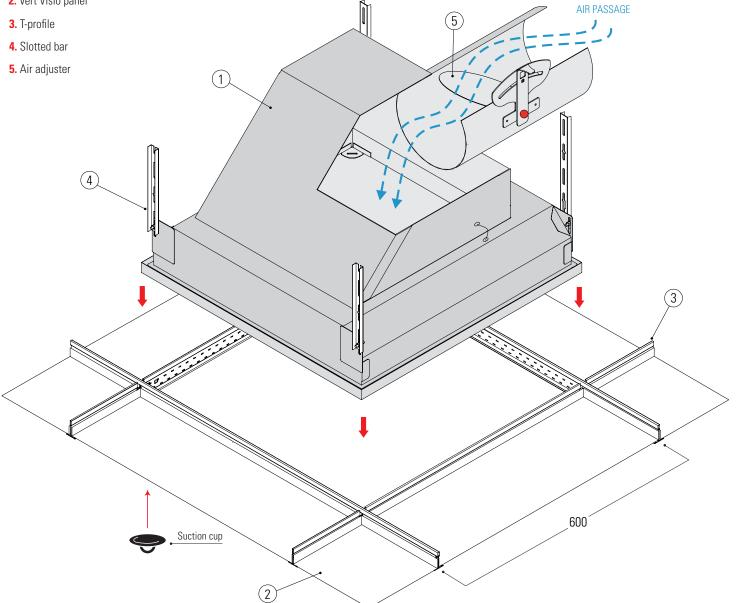


#### **VERTEBRA®** la guida flessibile

### MOUNTING

### SYSTEM ELEMENTS

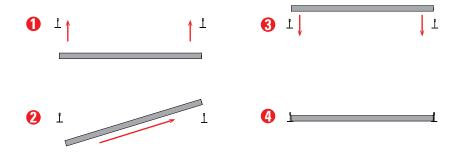
- 1. Plenum
- 2. Vert Visio panel

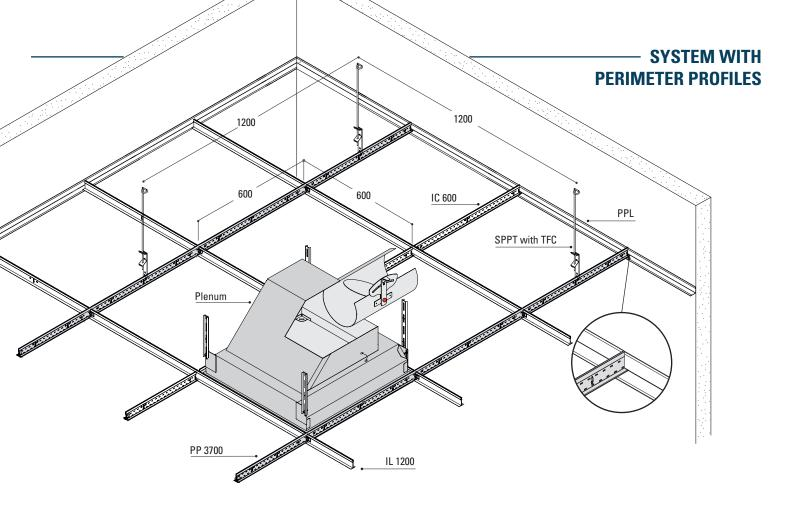


### **ASSEMBLY DESCRIPTION**

1. Position and centre the panel between the T-profiles 2. Insert the panel transversally, positioning it above the metal structure.

3./4.Place the panel on the T-profiles

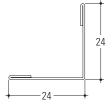


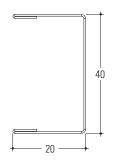


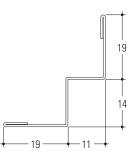
PPL is a classic "L" perimeter suitable for application with panel type Vert Visio. The colour of the **PPL** profile can vary depending on the T-profile or the chosen panels that will be mounted on the false ceiling. In addition to its function as a perimeter profile,

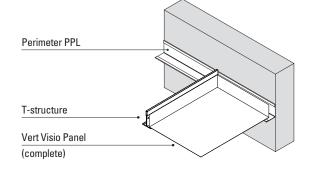
The **PPC** has the characteristic of making coplanar a cut metal panel, using a "C" profile on the inside, favouring its rigidity and blocking. The colour of the PPC profile can vary depending on the T structure or the chosen panels that will be mounted on the false ceiling.

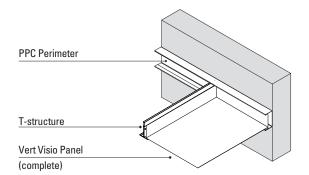
In addition to its function as a perimeter profile, the **PDL** has as a feature the possibility of creating joints due to its stepped shape and thanks to this it is also possible to position the T-profile on the top or bottom of it. The colour of the PDL profile can vary depending on the T structure or the chosen panels that will be mounted on the false ceiling.

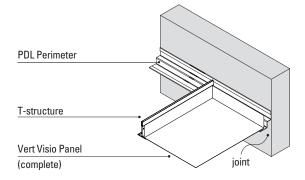












VERTEBRA® la guida flessibile Rev. 02/2024

### **SWIRL DIFFUSERS** -

### DESCRIPTION

Air diffuser with or without adjustable slots (supply and extract), arranged in a daisy-chain pattern, particularly suitable for swirl flows. It is used for both cooling and heating with installation on low to medium height ceilings (2.7-3.5 m). Unidirectional flow diffusers on request.











**SPECIFICATIONS** 

100% and 40%.



- Suitable for systems with variable flow rates between

- Suitable for low and medium space installations.



DEM60F8F305 DER60F8F305

DEM60F16F305 DER60F16F305

16 SLOTS

DEM60F16F305M DER60F16F305M

DEM60F24F457 DER60F24F457

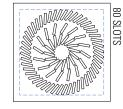
DEM60F32F515 DER60F32F515

DEM60F36F515 DER60F36F515

DEM60F40F515 DEM60F40F515

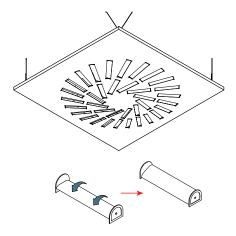


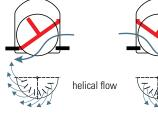
DEM90F72F762 DER90F72F762

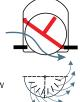


DEM90F80F762 DER90F80F762

### FLOW BASED ON DEFLECTOR CONFIGURATION





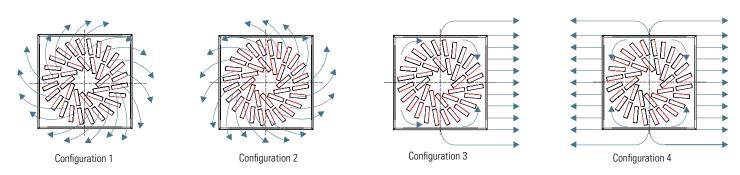






extraction

**INLET BASED ON DEFLECTOR CONFIGURATION** 



### **TECHNICAL-GEOMETRICAL INFORMATION**

### Data table Plenum supply + Diffuser / DEM60F32F515

Noise NRdB		<20	20	25	30	35	40	45	50	55
Churches and libraries										
Hospitals										
Flats and offices										
Commercial Buildings										
Installation height (mt)	min	2,6	2,7	2,8	2,9	3	3,1	3,2	3,4	3,4
	max	3,3	3,4	3,4	3,5	3,6	3,7	3,9	4	4,1
Output speed	m/s	2	3	4	5	6	8	9	10	12
Load loss	Pa	7	14	23	34	47	79	96	116	160
Capacity	mc/h	335	503	670	838	1005	1341	1508	1676	2011
Drop	mt	0,7	1,1	1,4	1,8	2,2	2,9	3,2	3,6	4,3

## DIFFUSER AND RETURN PANELS FOR VERTICAL DROP -

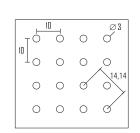
### DESCRIPTION

Perforated diffuser suitable for unidirectional flows. It is used for both cooling and heating with installation on low to medium height ceilings (2.7 - 3.5 m).

### FEATURES

-Suitable for variable flow systems with ranges between 100% and 40%. -Suitable for installation on low to medium height rooms

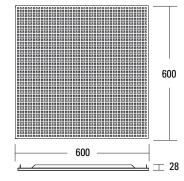
### Return panels air passage 7%



Noise NRdB		<20	20	25	30	35	40	45	50	55
Churches and libraries										
Hospitals										
Flats and offices										
Commercial Buildings										
	min	2,6	2,7	2,8	2,9	3	3,1	3,2	3,4	3,4
Installation height (mt)	max	3,3	3,4	3,4	3,5	3,6	3,7	3,9	4	4,1
Output speed	m/s	2	3	4	5	6	8	9	10	12
Load loss	Pa	8	16	23	28	50	81	98	120	165
Capacity	mc/h	170	290	290	480	590	800	901	980	1010
Drop	mt	0,7	0,9	1,1	1,3	2	2,3	2,8	3,1	3,6

#### Return panels air passage 14 %

10	5 Ø3
TÓÓ	ό'σ
10 0 0	0
	0 0
	0 (7.07
5000	0 000
	Ø /
	0 0



Data table Air supply Plenum + Circular perforated diffuser Ø 3

### Data table Plenum supply + Circular perforated diffuser Ø 3

Noise NRdB		<20	20	25	30	35	40	45	50	55
Churches and libraries										
Hospitals										
Flats and offices										
Commercial Buildings										
leasellation beight (mat)	min	2,6	2,7	2,8	2,9	3	3,1	3,2	3,4	3,4
Installation height (mt)	max	3,3	3,4	3,4	3,5	3,6	3,7	3,9	4	4,1
Output speed	m/s	2	3	4	5	6	8	9	10	12
Load loss	Pa	8	16	23	28	50	81	98	120	165
Capacity	mc/h	190	290	400	504	608	810	900	950	1100
Drop	mt	0,7	0,9	1,1	1,3	2	2,3	2,8	3,1	3,6

#### Return panels air passage 25 %

Data table Supply air Plenum + square perforated diffuser 6X6

16

28

Noise NRdB		<20	20	25	30	35	40	45	50	55
Churches and libraries										
Hospitals										
Flats and offices										
Commercial Buildings										
Installation boight (mt)	min	2,6	2,7	2,8	2,9	3	3,1	3,2	3,4	3,4
Installation height (mt)	max	3,3	3,4	3,4	3,5	3,6	3,7	3,9	4	4,1
Output speed	m/s	2	3	4	5	6	8	9	10	12
Load loss	Pa	8	16	23	28	50	81	98	120	165
Capacity	mc/h	210	315	420	525	630	840	945	1050	1260
Drop	mt	0,7	0,9	1,1	1,3	2	2,3	2,8	3,1	3,6

Data table Supply air Plenum + square perforated diffuser 8X8

Noise NRdB		<20	20	25	30	35	40	45	50	55
Churches and libraries										
Hospitals										
Flats and offices										
Commercial Buildings										
Installation baight (mt)	min	2,6	2,7	2,8	2,9	3	3,1	3,2	3,4	3,4
Installation height (mt)	max	3,3	3,4	3,4	3,5	3,6	3,7	3,9	4	4,1
Output speed	m/s	2	3	4	5	6	8	9	10	12
Load loss	Pa	6	7,3	19	22	45	72	78	113	140
Capacity	mc/h	220	335	442	558	659	875	971	1082	1310
Drop	mt	0,7	0,9	1,1	1,3	2	2,3	2,8	3,1	3,6

### Data table Supply air Plenum + square perforated diffuser 10X10

Noise NRdB		<20	20	25	30	35	40	45	50	55
Churches and libraries										
Hospitals										
Flats and offices										
Commercial Buildings										
In stallation bainht (mt)	min	2,6	2,7	2,8	2,9	3	3,1	3,2	3,4	3,4
Installation height (mt)	max	3,3	3,4	3,4	3,5	3,6	3,7	3,9	4	4,1
Output speed	m/s	2	3	4	5	6	8	9	10	12
Load loss	Pa	6	7,3	19	22	45	72	78	113	140
Capacity	mc/h	228	342	450	560	670	890	990	1050	1320
Drop	mt	0,7	0,9	1,1	1,3	2	2,3	2,8	3,1	3,6

#### Return panels air passage 45 %

20

↓ 10

### Data table Supply air Plenum + square perforated diffuser 10X10

Noise NRdB		<20	20	25	30	35	40	45	50	55
Churches and libraries										
Hospitals										
Flats and offices										
Commercial Buildings										
Installation height (mt)	min	2,6	2,7	2,8	2,9	3	3,1	3,2	3,4	3,4
	max	3,3	3,4	3,4	3,5	3,6	3,7	3,9	4	4,1
Output speed	m/s	2	3	4	5	6	8	9	10	12
Load loss	Pa	8,9	20	27	32	55	88	102	130	180
Capacity	mc/h	260	360	480	590	690	900	1001	1130	1390
Drop	mt	0,7	0,9	1,1	1,3	2	2,3	2,8	3,1	3,6

### **NORMATIVE REFERENCES**

- Air and dust tightness tests carried out in collaboration with Istituto Giordano:

The impermeability of the object was tested according to the method prescribed by UNI EN 1026: 2016 and obtained permeability values in CLASS 2 according to UNI EN 14351-1 (test report no. 356263 dated 8.11.2018)

### **PRODUCT STORAGE** -

Store parcels in covered places with a relatively dry atmosphere and at a temperature as constant as possible in order to avoid condensation phenomena that may reduce the passivation state protecting the galvanised surface. In the case of outdoor storage (not recommended), use a cover that perfectly protects the material against the weather (rain, fog, snow), taking care to place the packages at a slight angle. This cover must in any case be such as to allow adequate ventilation (not putting the two surfaces in direct contact), so that moisture does not build up and create condensation.

### **LEED PROTOCOL** -

This certification is establishing itself as the new world standard for environmentally friendly construction and promotes a sustainability-oriented approach. Integrated process evaluation, energy performance optimisation, construction and demolition waste management planning, interior lighting and acoustic performance.

### **PACKAGING MATERIAL**

The packaging is made of cardboard with a plastic bag inside containing the plenum, all sealed with tape on the outside. The pallet is made of plastic strapping and a wooden lath. The packaging is suitably sized to facilitate handling in warehouses and on construction sites.

### WARNINGS

#### General Warnings

Please read the following warnings carefully as they are important instructions for safe installation, use and maintenance
After removing the product from its packaging, make sure that it is intact, otherwise contact the seller.

Aner removing the product from its packaging, make sure that it is intact, otherwise contact the seller.
Packaging elements (plastic bags etc.) must not be left within reach of children as they are potential sources of danger.

- Failure to comply with the above may compromise the safety of the product.

- The manufacturer cannot be held liable for any damage resulting from improper, incorrect and unreasonable use

#### Important warnings

- The product must not be subject to modification; any modification voids the warranty and may render the product dangerous.
- Antonio Guerrasio s.r.l. shall not be held liable for any damage caused by its products not being installed in accordance with the instructions.

- The products must be installed in a workmanlike manner.

- The product is also intended to be installed on normally flammable surfaces



#### Recycling

the crossed-out bin serves as a reminder to collect the product separately from other waste at the end of its life or to return it to the dealer when purchasing a new appliance of an equivalent type. This helps to preserve the environment from contamination and promotes the recycling of product components. Unauthorised disposal is subject to sanctions according to the law.

Features subject to change and improvement without notice

**VERTEBRA®**